



YOUR BMW BROCHURES APP.

DOWNLOAD NOW THE BMW BROCHURES APP FROM YOUR APP STORE AND DISCOVER DRIVING PLEASURE!







HIGHLIGHTS JOURNEY

MODELS

EOUIPMENT

TECHNICAL VALUES AND SERVICES



Highlights

- Exterior and interior design
- Driving dynamics
- Connectivity
- Assistance systems
- X4 xDrive30i
- X4 M Competition

Model Overview

Models

- Base
- M Sport package
- M40i and M40d
- X4 M
- X4 M Competition

Equipment

Exterior Colours

Interior Colours

Wheels and Tyres

Original BMW Accessories and BMW M Performance Parts Technical data

BMW X4 M4

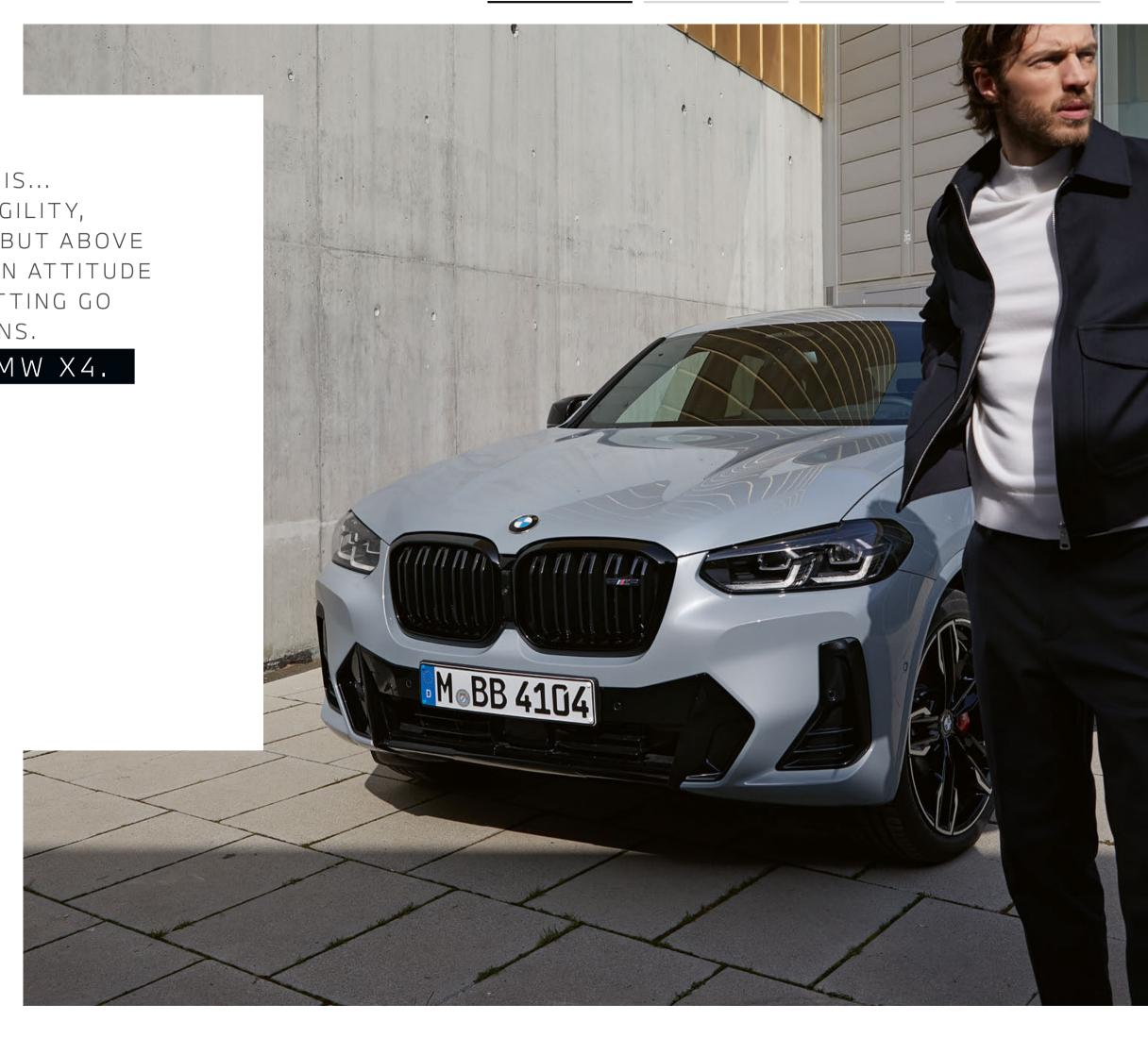
M TwinPower Turbo 6-cylinder petrol engine, 265 kW (360 PS), 21" M light-alloy wheels double-spoke 718 M Bicolour with mixed tyres and run-flat properties, exterior colour in M Brooklyn Grey metallic, sports seats in 'Vernasca' leather in Taco Red with decorative stitching, BMW M interior trim in Aluminium Rhombicle dark with accent trim in Pearl Chrome.

The equipment ranges and configuration options with regard to standard and optional equipment of the individual models may vary after the editorial deadline of this medium on 04/30/2021. Your local BMW Partner is available to provide further details. Subject to change in design and equipment.

Stated prices apply for models available in Germany. All prices shown are BMW AG's recommended prices ex works excluding delivery charges.

ATHLETICISM IS...
STRENGTH, AGILITY,
ENDURANCE, BUT ABOVE
ALL ONES OWN ATTITUDE
TOWARDS LETTING GO
OF LIMITATIONS.

THE NEW BMW X4.





MODERNLY EXPRESSIVE: THE FRONT.

Powerfully focused, the new BMW X4 looks straight ahead. Sculptural, taut surfaces in the car's main colour span around the central, large BMW double kidney grille. The front apron with its three-part air intakes reinterprets the characteristic BMW front – an exciting sign of expressive modernity that extends to every design detail. Presence and driving pleasure that can be seen at first glance – those are the hallmarks of the new BMW X4.

AT THE VERY FIRST GLANCE: A TRUE ATHLETE.


Even the design of the new BMW X4 feels like a starting signal: Its characteristic proportions and striking lines make it appear thrillingly dynamic from every perspective. The new BMW X4 enjoys pole position in every discipline.

■ Self-consciously dynamic: The large **BMW double kidney grille** is framed by a single-piece frame that makes it appear even more present. Double crosspieces in high-gloss Black¹ intensify its striking shape, in which the M badge¹ forms an exciting highlight.

M BB 4104

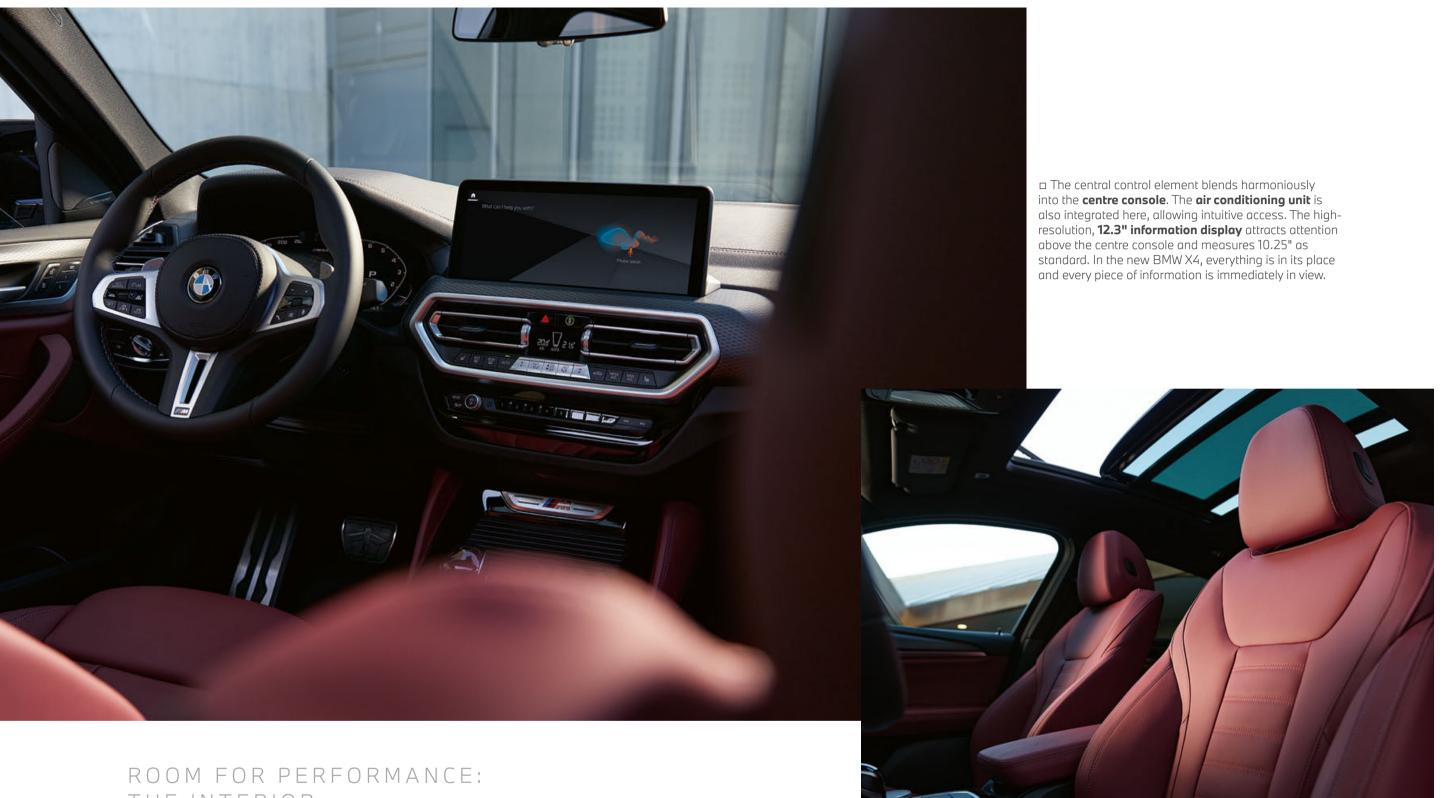
BETWEEN VIBRANCY AND PRESENCE: THE SIDEVIEW.

Precise lines and expressive surfaces form a powerful vehicle body with a balance between sportiness and solidity. The characteristic BMW proportions of a stretched bonnet, flat windscreen and long wheelbase are emphasised by details such as the dynamic Hofmeister kink. One particularly elegant feature is the roofline that emphasises the athletic appearance of the new BMW X4 with its almost classic coupé shape.



FOCUSED ASSERTIVENESS: THE REAR.

The rear of the new BMW X4 is clearly road-oriented. Sporty, low and wide, large painted surfaces create a tidy, concentrated appearance. Striking tailpipe trims continue the consistently horizontal lines and provide a powerful finish at the bottom of the new BMW X4.



THE INTERIOR.

Sporty and contemporary elegance with extensive decorative elements, clearly structured control islands and maximum-comfort seats: every facet of the new BMW X4 interior is in peak condition. Consistent driver orientation and intuitive usability of all functional elements complete an interior experience with the core message that in the new BMW X4, you are the absolute centre of focus on every journey.

☐ This is what absolute comfort feels like: the **sport seats** in the new BMW X4 provide excellent support and are upholstered in 'Vernasca' Tacora Red leather with decorative stitching. The soft leather combines a pleasant feel with a premium look.

THE JOY OF DRIVING, MULTIPLIED.

Dynamically whipped into shape and thanks to the unique interaction of BMW TwinPower Turbo engines and BMW xDrive, the new BMW X4 sets new standards when it comes to sporty handling. Precise and reliable steering, whatever the surface – and agility on every bend thanks to the M Sport suspension and Performance Control: With the new BMW X4, new destinations are opened up every day.





■ Even sportier with maximum suitability for everyday use: ■ Traction, directional stability and driving safety with **Variable Sport steering** can be ideally adapted to the respective situation using the driving experience switch, facilitating both sporty and direct steering, as well as parking and turning.

maximum agility and characteristic BMW dynamics at the same time: The intelligent **xDrive** all-wheel drive brings together features that ensure you enjoy your time behind the wheel – no matter what the road surface.



- **Performance Control** distributes the drive system's power to the rear wheels as needed. You will feel the result immediately: maximum agility, especially in bends, and euphoric driving dynamics from the very first moment.
- The specific spring and damper tuning and a particularly direct suspension design in the **M Sport suspension** further intensify the already distinctly sporty handling of the new BMW X4.



THE CENTER OF YOUR DIGITAL WORLD.

Leave everything behind, but stay connected to everything that matters to you: in the new BMW X4, comprehensive connectivity and infotainment features will ensure that you're at the heart of the action on every journey – no matter where your journey takes you.




□ With the **BMW Intelligent Personal Assistant** at your side, you are perfectly prepared for every challenge: it knows plenty about your new BMW X4, conveniently controls selected functions, and can be intuitively operated using its enhanced voice function.

On the road, but always connected: the **My BMW app¹** connects you to your new BMW X4, wherever you are. It not only provides you with an overview of your vehicle, but also supports you with numerous innovative functions as a personal mobility assistant to help you face every challenge in day-to-day life.

■ Standard equipment □ Optional equipment

¹ This feature is only available in conjunction with ConnectedDrive Services and a compatible smartphone. The range of functions depends on the apps installed on the smartphone.

The availability of some equipment, functions, and digital services depends on engine variants or additional optional equipment. The offer structure as well as market and production availability may vary. For detailed information on availability, terms and costs, please contact your local BMW partner.





The new BMW X4 is always at your side, providing reliable support even in challenging driving situations. A smart combination of sensors, assistance systems and safety technologies ensures that you feel perfectly at ease on every journey and can skilfully master any situation.



☐ The **Driving Assistant Professional**¹ makes every journey even more comfortable and safe, as it is always at your side: Its active hazard warning systems, passive safety systems and innovative functions for assisted driving come together to give you that fantastic feeling of always having everything under control, so you can relax and enjoy the road.

□ Because you never know what will happen, it's good to be prepared for everything. The Driving Assistant Professional's **Emergency Stop Assistant** can automatically take control in an emergency, and bring the new BMW X4 to a stop in a safe position.

☐ As part of the Driving Assistant Professional, when activated active speed control with traffic light **recognition** automatically regulates speed and distance to other vehicles when travelling at up to 210 km/h, as well as making denser traffic a relaxed experience with its the Stop&Go function.

SPORTINESS, THAT ACCELERATES YOUR PULSE.

THE NEW BMW X4 xDRIVE30i.





MODEL VARIANTS AT A GLANCE.

BASE

Ready for any challenge: The new BMW X4 displays an intoxicating combination of powerful forward drive and fascinating design – for a dynamic driving experience from the first metre travelled.





M SPORT PACKAGE



The M stands for More: With the M Sport package, the new BMW X4 takes a commanding lead. This is achieved by features such as M-specific displays and pedals, door sill trims with M lettering, tailpipe trims in high-gloss chrome, and more.

BMW M AUTOMOBILES

M40i AND M40d



Performance you can see and feel: with exciting exterior features in Cerium Grey and the most powerful engine available in the production model, the new BMW X4 M40i and BMW X4 M40d are synonymous with absolute dynamism.

X4 M



X meets M – and creates absolute top performance. The BMW X4 M picks up the sportiness of the new BMW X4 and takes it to a completely new level in all respects.

X4 M COMPETITION



Absolute top performance, enhanced once again: with its specifically tuned Adaptive M suspension, M Sport exhaust system and 21" M light-alloy wheels, the new BMW X4 M Competition creates that absolute racing feeling.

BASE.





■ The individually adjustable
Sport seats for the driver and
front passenger feature numerous
manual adjustment options,
including fore-and-aft position,
and the backrest and seat angle.
Addition for the driver: backrest
width adjustment. Thanks to larger
seat and backrest bolsters, and
well-defined side bolsters, they
provide excellent ergonomics and
a high degree of lateral support.



■ The black Sport leather steering wheel with three spokes features a Chrome decorative trim. A thick rim and contoured thumb rests provide an exceptionally pleasant, high-grip feel.





■ 18" light alloy wheels V-spoke style 618 in Reflex Silver, wheel size 7J x 18, with 225/60 R18 tyres.



☐ 20" light alloy wheels Y-spoke style 695 Bicolour Orbit Grey with mixed tyres, gloss-lathed, front 8J x 20 with 245/45 R20 tyres, rear 9.5J x 20 with 275/40 R20 tyres.

SELECTED BASE MODEL EXTERIOR EQUIPMENT FEATURES:

- \blacksquare 18" light alloy wheels V-spoke style 618
- Adaptive LED headlights
- M Sport suspension
- Variable sport steeringPerformance Control

SELECTED BASE MODEL INTERIOR EQUIPMENT FEATURES:

- Sport seats for driver and front passenger
- Sensatec perforated
- Interior trim finishers Black high-gloss with highlight trim finisher Pearl Chrome
- Sport leather steering wheel
- Steptronic transmission with gearshift paddles
- Automatic air conditioning
- BMW Live Cockpit Plus
- Interior and exterior mirror package
- Stereo speaker system

The availability of some equipment, functions, and digital services depends on engine variants or additional optional equipment. The offer structure as well as market and production availability may vary. For detailed information on availability, terms and costs, please contact your local BMW partner.

■ Standard equipment □ Optional equipment

M SPORT PACKAGE.





■ The individually adjustable Sport seats for the driver and front passenger feature numerous manual adjustment options, including fore-and-aft position, and the backrest and seat angle. Addition for the driver: backrest width adjustment. Thanks to larger seat and backrest bolsters, and well-defined side bolsters, they provide excellent ergonomics and a high degree of lateral support.



■ The M Leather steering wheel including multifunction buttons, an M badge and an integrated driver-side airbag is featured in three-spoke design. With a steering wheel rim in leather 'Walknappa' Black with black stitching and contoured thumb rests, it provides a direct, athletic steering experience.





□ 20" M light alloy wheels Doublespoke style 699 M in Bicolour Orbit Grey with mixed tyres and run-flat tyres, gloss-lathed, wheel size front 8J x 20 with 245/45 R20 tyres, wheel size rear $9.5J \times 20$ with 275/40 R20 tyres.



□ 20" M light alloy wheels Doublespoke style 699 M Jet Black uni with mixed tyres, front 8J x 20 with 245/45 R20 tyres, rear 9.5J x 20 with 275/40 R20 tyres.

M SPORT PACKAGE EXTERIOR EQUIPMENT:

- M Aerodynamics package with front apron, side sills and wheel arch trims in body colour
- 19" M light alloy wheels Y-spoke style 887 M Bicolour Black Grey; other wheels available
- ☐ M Sport suspension, optionally Adaptive suspension
- M roof rails high-gloss Shadowline, alternatively roof rails Aluminium satin-finish
- M High-gloss Shadowline,
- alternatively BMW Individual Exterior Line Satin Aluminium
- M designation on the sides
- Exterior mirror caps in body colour
- □ Optional M sports brake in Blue metallic, alternatively Red high-gloss
- Rear apron with diffuser insert in Black high-gloss
- Tailpipe trim strip in Chrome high-gloss in M Sport package specific design
- ☐ Exclusive paintwork in M Brooklyn Grey metallic, alternatively M Carbon Black metallic; other paintwork available
- The availability of some equipment, functions, and digital services depends on engine variants or additional optional equipment. The offer structure as well as market and production availability may vary. For detailed information on availability, terms and costs. please contact your local BMW partner.


M SPORT PACKAGE INTERIOR EQUIPMENT:

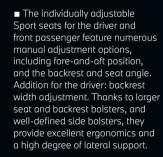
- M entry sills, M driver's footrest and M specific pedals
- Sport seats for driver and front passenger, optional M Sport seats
- □ Optionally exclusive Black 'Vernasca' leather with red contrast stitching including instrument panel in Sensatec with red stitching
- M leather steering wheel with multifunction buttons
- Vehicle key with exclusive M designation
- M anthracite headliner
- M interior trim finishers in Aluminium Rhombicle Dark with highlight trim finishers in Pearl Chrome; other trims available
- Loading sill of the luggage compartment in stainless steel

■ Standard equipment □ Optional equipment

M40i AND M40d.









■ The M Leather steering wheel including multifunction buttons, an M badge and an integrated driver-side airbag is featured in three-spoke design. With a steering wheel rim in leather 'Walknappa' Black with black stitching and contoured thumb rests, it provides a direct, athletic steering experience.





■ 20" M light alloy wheels Double-spoke style 699 M in Bicolour Orbit Grey with mixed tyres and run-flat tyres, gloss-lathed, wheel size front 8J x 20 with 245/45 R20 tyres, wheel size rear $9.5J \times 20$ with 275/40 R20 tyres.



□ 21" BMW Individual light alloy wheels V-spoke style 726 l Bicolour, Orbit Grey with mixed tyres and run flat tyres, gloss-lathed, wheel size front 8.5J x 21 with 245/40 R21 tyres, wheel size rear $9.5J \times 21$ with 275/35 R21 tyres.

EXTERIOR EQUIPMENT RANGES OF THE M40i/M40d:

- Adaptive LED headlights
 20" M light alloy wheels double-spoke 699 M with mixed tyres and run-flat properties
- M Sport suspension
- M Sport brakes
- M high-gloss Shadow Line
- M Sport differential

INTERIOR EQUIPMENT RANGES OF THE M40i/M40d:

- Sport seats for driver and front passenger
- Sensatec perforated
- M interior trim finishers in Aluminium Rhombicle dark with highlight trim finisher in Pearl Chrome
- M Leather steering wheel
- Steptronic Sport transmission
- M Anthracite headliner
- Instrument panel in Sensatec
- BMW Live Cockpit Plus
- HiFi loudspeaker system

The availability of some equipment, functions, and digital services depends on engine variants or additional optional equipment. The offer structure as well as market and production availability may vary. For detailed information on availability, terms and costs, please contact your local BMW partner.

X4 M.





☐ The multi-adjustable M Sport seats with bucket seat character and partly integrated headrest provide excellent lateral support for you and your front passenger. In addition, the backrest width can be individually adjusted. Their special design with illuminated M logo highlights the vehicle's athletic capabilities.



■ The M leather steering wheel with shift paddles provides a direct, athletic steering experience. The red M1/M2 buttons call up preset M Drive configurations.



□ 21" M light alloy wheels V-spoke style 765 M Bicolour Jet Black with mixed tyres, gloss-lathed, front wheel size 9.5J x 21, 255/40 ZR21 tyres, rear wheel size $10J \times 21$, 265/40 ZR21 tyres.



■ In the easy-to-reach centre console control panel, the M MODE button below the Start/Stop button allows you to change the contents of the display. The SETUP button offers even more choice for configuring the vehicle characteristics. It opens the menu for individual adjustments to the driving dynamics. Additional buttons switch individual assistance systems off or on.



☐ The M Carbon rear spoiler emphasises the vehicle's exclusivity and powerful, sporty design and noticeably reduces unwanted aerodynamic uplift on the rear axle.

X4 M EXTERIOR EQUIPMENT RANGE:

- Adaptive LED headlights
- 20" M light-alloy wheels double-spoke 764 M Bicolour Orbit Grey with mixed tyres
- M roof rails high-gloss Shadowline
 M High-gloss Shadowline exterior trim
- M Drive
- M-specific suspension
- M Servotronic
- M Sport differential
- M Compound brakes
- Active M differential

X4 M INTERIOR EQUIPMENT RANGE:

- Sport seats for driver and front passenger
- 'Vernasca' leather
- M interior trim finishers in Aluminium Rhombicle dark with highlight trim finisher in Pearl Chrome
- M Steptronic transmission with Drivelogic
- M Anthracite headliner
- Entry sills ('X4 M') Harman Kardon Surround Sound System
- Ambient lighting

X4 M COMPETITION.



■ The M leather steering wheel with shift paddles provides a direct, athletic steering experience. The red M1/M2 buttons call up preset M Drive configurations.



■ The valve-operated, M Sport exhaust system delivers either a particularly sporty or more lowkey engine sound, depending on the driver's preference.



■ 21" M light alloy wheels Doublespoke style 892 M Bicolour Jet Black with mixed tyres, forged, front wheel size 9.5J x 21 with 255/40 ZR21 tyres, rear wheel size 10J x 21 with 265/40 ZR21 tyres.



■ The multi-adjustable M Sport seats with bucket seat character and partly integrated headrest provide excellent lateral support for you and your front passenger. In addition, the backrest width can be individually adjusted. Their special design with illuminated M logo highlights the vehicle's athletic



□ The M lights Shadow Line include a Black finish of all chrome elements in the Adaptive LED Headlights, creating an unmistakable, sporty design.

X4 M COMPETITION EXTERIOR EQUIPMENT RANGE:

- 21" M light-alloy wheels double-spoke 892 M Bicolour Black with mixed tyres, forged
- M Sport exhaust system
- M high-gloss Shadow Line with extended features

X4 M COMPETITION INTERIOR EQUIPMENT RANGE:

- M Sport seats
- M 'Merino' leather with extended features
- M seat belts
- Entry sills ('X4 M Competition')
- Competition badge in the centre console

EQUIPMENT HIGHLIGHTS.



☐ The M high-gloss Shadow Line with extended features includes equipment features in Black: kidney grille frame, BMW kidney grille and BMW emblem base at the rear in Black high-gloss as tailpipe trims in Black Chrome

☐ The Comfort Access makes it possible to open all of the vehicle doors and the luggage compartment, without using the key. When approaching, the welcome greeting is activated even before the doors unlock automatically.



- M Sport suspension is notable for a more dynamic suspension with tighter damper settings. It also features a moderately higher spring rate and harder stabilisers. Combined together, they result in an even more direct suspension design, which enables a distinctly sporty driving style.
- \square The adaptive suspension makes it possible to ideally adjust the damper characteristics to suit any given driving situation, improving roll comfort and driving dynamics. In addition to the standard COMFORT setting for increased driving comfort, the SPORT program can also be selected for athletic damper settings.



☐ In laser high-beam mode, the Adaptive BMW Laserlight illuminates a range of up to 500 m, nearly twice as far as that of conventional headlights. Better visibility in the dark significantly increases safety. Blue accents and the lettering "BMW Laser" in the headlight also underline the technological standards and the sportiness of the vehicle.





 \blacksquare The standard Adaptive LED headlights include low-beam and no-dazzle high-beam headlights (BMW Selective Beam) and turn indicators with full LED technology. The equipment also features cornering lights, daytime running lights and Adaptive headlights with variable light control for excellent illumination of the road ahead and better visibility in the dark.

EQUIPMENT HIGHLIGHTS.



☐ The Instrument panel in Sensatec lends the interior of the vehicle a highly exclusive atmosphere. The artificial leather is applied directly to a semi-rigid foam, and features an impressively soft surface. The wear-resistant material around the door panels on the front and rear features attractive double-lap seams



□ When open, the Panorama glass roof provides a great deal of fresh air. Closed, it creates a bright, light-flooded atmosphere in the interior. It opens and closes completely automatically at the push of a button or with the vehicle key, and is equipped with slide and lift functions, roller sunblind and wind deflector.

□ The M anthracite headliner¹ together with body pillars and grab handles also lined in anthracite ensure a sporty ambience in the interior.



☐ The full-colour BMW Head-up Display² projects all information relevant to the journey directly into the driver's field of vision, thereby allowing them to fully concentrate on driving. Information such as the current speed, navigation directions, speed limit display including no-overtaking indicator, along with telephone and entertainment lists are displayed, depending on the equipment.



- □ The tonally outstanding Harman Kardon surround sound system features a 464-watt digital amplifier, nine channels and 16 speakers. Its sophisticated sound perfectly fills the interior space. Vehicle-specific, speed-dependent equalising precisely compensates for any background driving noise.
- The variable sport steering with Servotronic creates a direct and agile steering response and ensures that less physical effort is required to turn the wheel. It reacts to the angle of the steering wheel with varying steering ratios. This improves handling when driving more dynamically and reduces the effort needed to steer when parking and turning.
- Performance Control intervenes via engine control and through controlled braking of the drive wheels towards the inside of the bend. This distributes more drive power to the outer wheels. Directing the vehicle's angular momentum into the curve to boost agility and directional stability.

- Standard equipment □ Optional equipment
- The availability of some equipment, functions, and digital services depends on engine variants or additional optional equipment. The offer structure as well as market and production availability may vary. For detailed information on availability, terms and costs. please contact your local BMW partner

- Standard equipment □ Optional equipment
- ¹ Standard for M Sport package, M40i and M40d. ² The information in the BMW Head-Up Display is not fully visible when viewed through polarised sunglasses. Content shown will depend on the equipment options chosen. Further optional equipment is required to display specific items.

The availability of some equipment, functions, and digital services depends on engine variants or additional optional equipment. The offer structure as well as market and production availability may vary. For detailed information on availability, terms and costs. please contact your local BMW partner.

EQUIPMENT HIGHLIGHTS.








□ Prepared for everything; with the Connected Package Professional, you can secure the most important services from BMW ConnectedDrive

□ 'Alexa, add teabags to my shopping list.' 'Alexa, what is the weather like in Munich?' With the Amazon Alexa Car Integration^{1,2}, using the voice service in your car is effortless, just as you are used to at home. Alexa's responses are also shown as visual feedback on your vehicle's control display.

☐ The innovative operating concept of the BMW Operating System 7 enables even easier operation of vehicle functions via e.g. speech, touch screen and iDrive control – very intuitively. For this purpose, the functionality of the Controller has been upgraded. So now the apps menu can be selected directly.





□ Wouldn't it be incredible if your BMW was also your personal vehicle expert? Communicate with your vehicle using the BMW Intelligent Personal Assistant, Say natural commands to operate numerous vehicle functions. It can also explain topics about your vehicle and helps you to get to know your BMW even better.



☐ Smartphone Integration³ is permanently available in the vehicle It includes Apple CarPlay and Android Auto. Due to possible future technical developments (e.g. of mobile phones), the usability of the Apple CarPlay or Google Android Auto service cannot be guaranteed permanently. CarPlay is a trademark of Apple Inc. Android Auto is a trademark of Google LLC.



☐ So that you really are at your destination: BMW Maps – Connected Parking saves you the hassle of searching for a parking space and reliably guides you to the next available parking space near your destination. Your BMW suggests vacant spaces in large parking facilities or on the street and recommends the route with the highest likelihood of an available space.

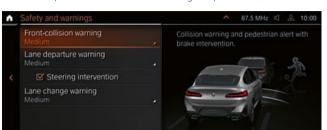
■ Standard equipment □ Optional equipment

- ¹ For the integration of Amazon Alexa Car Integration, an Amazon account is needed. ² Amazon, Alexa and all associated logos are trademarks of Amazon.com, Inc. or its affiliates.
- Smartphone Integration is permanently available in the vehicle. It includes Apple CarPlay and Android Auto. Due to possible future technical developments (e.g. of mobile phones), the usability of the Apple CarPlay or Google Android Auto service cannot be guaranteed permanently. CarPlay is a trademark of Apple Inc. Android Auto is a trademark of Google LLC.

The availability of some equipment, functions, and digital services depends on engine variants or additional optional equipment. The offer structure as well as market and production availability may vary. For detailed information on availability, terms and costs. please contact your local BMW partner.

EQUIPMENT HIGHLIGHTS.

☐ The Driving Assistant safety package¹ includes Front Collision Warning with brake intervention, Manual Speed Limit Assist including Speed Limit Display with no-overtaking indicator and pre-warning as well as rear crossing traffic warning. Lane Departure Warning and Lane Change Warning with active return, as well as rear collision warning complete the features.





□ Driving Assistant Professional¹ offers optimum comfort and safety during critical or monotonous traffic situations. Apart from the contents of the Driving Assistant, it also includes Steering and Lane Control Assistant with extended functions, Emergency Stop Assistant and Lane Keeping Assistant with active side collision protection.



□ The BMW Drive Recorder, consisting of the event and crash recorder, allows you to record a video from the vehicle environment and play the video on the Control Display or, via USB export, on your device. Important vehicle information such as speed and GPS position are stored synchronously with the video.

☐ The Assisted View provides real-time information on the vehicle surroundings collected by various assistance systems. Thanks to an animated 3D display in the instrument cluster, you can clearly see how your vehicle perceives the current traffic situation and thus understand how the systems work

☐ The Parking Assistant² makes parking the vehicle easier. The Reversing Assist Camera and Reversing Assistant support the driver when reversing. Active Park Distance Control offers increased protection against damage caused by parking. Parking Assistant parks the vehicle automatically, parallel or perpendicular to the street, and leaves parallel parking spaces.



☐ The Parking Assistant Plus² makes parking and manoeuvring the vehicle easier. The equipment package features the Surround View system, Active Park Distance Control and the Parking and Reversing Assistant. The Surround View system makes parking easier by making the area around the vehicle visible with Top View, a Panorama View with automatic activation as well as a 3D View on the Control Display. You can see the parked vehicle's surroundings even from a distance, using Remote 3D View on your smartphone. When parking manually, additional sensors monitor the areas on the sides of the vehicle and obstacles are represented on the Control Display. The Active Park Distance Control emergency brake function helps prevent collisions during reverse parking. Parking Assistant parks your BMW automatically in parking spaces that are parallel or perpendicular to the street, and can also leave parallel parking spaces automatically. The system measures potential parking spaces while driving slowly past them (at speeds below 35 km/h) and at a maximum distance of 1.5 m from the row of parked vehicles. Once a sufficiently sized parking space has been found, you just need to turn on the indicator and the Parkina Assistant takes over the steering, and covers gear selection and acceleration. All you need to do is monitor the parking process. If you have driven a route forwards while manoeuvring, Reversing Assistant records up to 50 m of this route so that it can drive back the same route on request.

 $\hfill\Box$ Smart, up-to-date, and sophisticated: with its contemporary design and intuitive user prompting, the My BMW App³ accompanies you through a whole new mobility experience. Plan your next trip, check the status of your BMW, book your next service appointment or use one of the numerous remote control functions – all conveniently from your smartphone.

- Standard equipment □ Optional equipment
- Function may be limited in darkness, fog or bright glare.

 The driver is responsible for constantly monitoring the automated parking procedure
- in accordance with local road laws.

 This feature is only available in conjunction with ConnectedDrive Services and a compatible smartphone. The range of functions depends on the apps installed on the smartphone.

The availability of some equipment, functions, and digital services depends on engine variants or additional optional equipment. The offer structure as well as market and production availability may vary. For detailed information on availability terms and costs. please contact your local BMW partner

EQUIPMENT HIGHLIGHTS. PERFORMANCE.



☐ The Adaptive M suspension² can be electrically adjusted at any time to suit the road and driving conditions. You can also adjust the suspension characteristics via the Driving Experience Control to enable your preferred driving style at the time – from comfortable to extremely athletic with markedly agile handling.



□ The M high-gloss Shadow Line¹ includes numerous equipment details in Black high-gloss: side frame trim strips, window recess finishers, exterior mirror caps, mirror base and triangle, B-pillar trim panels and window quide bars on the rear doors.







☐ The powerful M Sport brake featuring four-piston fixed calipers at the front and single-piston floating calipers at the rear in Blue metallic¹ with M logo and featuring large brake discs to ensure an outstanding braking power. Adapted to the vehicle's dynamic potential, it guarantees exceptional braking even with a sporty driving style.

EQUIPMENT HIGHLIGHTS. PERFORMANCE.



☐ The M seat belts¹ with belt tensioner and belt force limiter boast an exquisite stitched highlight in the classic M colours.



☐ The multi-adjustable M Sport seats1 with bucket seat character and partly integrated headrest provide excellent lateral support for you and your front passenger. In addition, the backrest width can be individually adjusted. Their special design with black M logo highlights the vehicle's athletic capabilities.

☐ The 8-speed Steptronic Sport transmission² offers incredibly sporty gear changes. Whether automatic or manual using the selector lever or gearshift paddles – for comfortable coasting or incredibly dynamic driving. In SPORT mode and with the selector lever in the left-hand S/M position, the gear shifts are configured for the maximum performance.

■ The M sport differential³ optimises traction and driving stability when changing lanes or accelerating out of a bend, when taking bends at high speeds or on different road surfaces. Traction is optimised with the help of an electronically operated device that reduces the difference in revolution speed between the rear wheels.



- Standard equipment □ Optional equipment
- The availability of some equipment, functions, and digital services depends on engine variants or additional optional equipment. The offer structure as well as market and production availability may vary. For detailed information on availability, terms and costs, please contact your local BMW partner.

- ¹ Only available for M Sport package, M40i and M40d. ² Standard for M40i, M40d and xDrive30d. ³ Only available for M40i and M40d.

EXTERIOR COLOUR WORLD.







■ Non-metallic 668 Black²



☐ Metallic A96 Mineral White²



□ Metallic WA90 Sophisto Grey Brilliant Effect³



☐ Metallic 475 Black Sapphire³



☐ Metallic WC1M Phytonic blue³



☐ Metallic C3C Piemont Red³



☐ Metallic C4P M Brooklyn Grey^{4,5}



☐ Metallic 416 M Carbon Black⁴

■ Standard equipment □ Optional equipment

[Colour samples] These colour samples are intended as an initial guide to the colours and materials available for your BMW. However, experience has shown that printed versions of paint, upholstery and interior trim colours cannot in all cases faithfully reproduce the appearance of the original colour. Please discuss your preferred colour choices with your BMW partner or in your dealership. There you can also see original samples and be assisted with special requests.

- ¹ Standard for M Sport package, M40i and M40d.
 ² Not available for M Sport package, M40i and M40d.
 ³ Also available for M Sport package, M40i and M40d.
 ⁴ Only available for M Sport package, M40i and M40d.
 ⁵ Expected to be available for the M Sport package from 12/2021.


The availability of some equipment, functions, and digital services depends on engine variants or additional optional equipment. The offer structure as well as market and production availability may vary. For detailed information on availability, terms and costs, please contact your local BMW partner.

EXTERIOR COLOUR WORLD.

BMW INDIVIDUAL



□ BMW Individual C3Z Tanzanite Blue metallic1



☐ BMW Individual C57 Aventurine Red metallic¹



□ BMW Individual special paintwork Frozen Brilliant White metallic



□ BMW Individual special paintwork Frozen Deep Grey metallic



□ BMW Individual special paintwork Frozen Black metallic



□ BMW Individual special paintwork Frozen Marina Bav Blue

■ Standard equipment □ Optional equipment

[Colour samples] These colour samples are intended as an initial guide to the colours and materials available for your BMW. However, experience has shown that printed versions of paint, upholstery and interior trim colours cannot in all cases faithfully reproduce the appearance of the original colour. Please discuss your preferred colour choices with your BMW partner or in your dealership. There you can also see original samples and be assisted with special requests.

Also available for M Sport package, M40i and M40d. The availability of some equipment, functions, and digital services depends on engine variants or additional optional equipment. The offer structure as well as market and production availability may vary. For detailed information on availability, terms and costs. please contact your local BMW partner.

INTERIOR COLOURS.

UPHOLSTERY COLOURS



■ Sensatec perforated KHFR Canberra Beige with extended features



■ Sensatec perforated KHRI Cognac




■ Sensatec perforated KHG7 Tacora Red



■ Sensatec perforated KHSW Black



□ Leather 'Vernasca' MAMU Mocha with decorative stitching



☐ Leather 'Vernasca' MAH7 Black decorative stitching



□ Leather 'Vernasca' MAOI Oyster with decorative stitching



□ Leather 'Vernasca' MAG6 Tacora Red with decorative stitching



☐ Leather 'Vernasca' MAPQ Cognac with decorative stitching¹



☐ Leather 'Vernasca' MANL Black with Blue contrast stitching.¹



□ Leather 'Vernasca' MAH8 Black with Red contrast stitching

BMW INDIVIDUAL



□ BMW Individual extended leather trim 'Merino' VAHZ Fiona Red/Black



BMW Individual extended leather trim 'Merino'
VATQ Tartufo

■ Standard equipment □ Optional equipment

¹ Only available for M Sport package, M40i and M40d. The availability of some equipment, functions, and digital services depends on engine variants or additional optional equipment. The offer structure as well as market and production availability may vary. For detailed information on availability, terms and costs, please contact your local BMW partner.

Please note that even normal long- or short-term use can lead to unrecoverable upholstery damage. This can be caused in particular by non-colourfast clothing. Please note that the interior colour depends on the selected upholstery colour.

INTERIOR COLOURS.

INTERIOR TRIM FINISHERS



■ Interior trim finishers black high-gloss with highlight trim finisher Pearl Chrome




☐ Interior trim finishers Aluminium fine cutting with highlight trim finisher Pearl Chrome



□ Fine-wood trim Oak dark high-gloss with highlight trim finisher Pearl Chrome



☐ Fine-wood trim Ash Trunk open-pored with highlight trim finisher Pearl Chrome



■ M interior trim finishers Aluminium Rhombicle dark with highlight trim finisher Pearl Chrome¹



☐ M interior trim finishers 'Carbon Fibre' with highlight trim finisher Pearl Chrome¹

BMW INDIVIDUAL



□ BMW Individual interior trim finishers piano finish Black

■ Standard equipment □ Optional equipment

¹ Only available for M Sport package, M40i and M40d.
The availability of some equipment, functions, and digital services depends on engine variants or additional optional equipment. The offer structure as well as market and production availability may vary. For detailed information on availability, terms and costs, please contact your local BMW partner.

Please note that even normal long- or short-term use can lead to unrecoverable upholstery damage. This can be caused in particular by non-colourfast clothing. Please note that the interior colour depends on the selected upholstery colour.

WHEELS AND TYRES.

■ 18" light alloy wheels V-spoke style 618 in Reflex Silver, wheel size 7J x 18, with 225/60 R18 tyres.1









□ 19" light alloy wheels Y-spoke □ 19" aerodynamic wheels 842 Bicolour Jet Black uni, gloss-lathed, style 693, Ferric Grey, gloss-lathed, wheel size 7.5J x 19 with 245/50 R19 wheel size 7.5J x 19 with 245/50 R19 tyres.1

■ 19" M light alloy wheels Doublespoke style 887 M Bicolour Black Grey, 7.5J x 19 with 245/50 R19





□ 20" light alloy wheels Y-spoke

style 695 Bicolour Orbit Grey with mixed tyres, gloss-lathed, front

8J x 20 with 245/45 R20 tyres, rear

9.5J x 20 with 275/40 R20 tyres.¹







□ 20" M light alloy wheels Doublespoke style 699 M Jet Black uni with mixed tyres, front $8J \times 20$ with 245/45 R20 tyres, rear 9.5J x 20 with 275/40 R20 tyres.3



□ 20" M light alloy wheels Doublespoke style 787 M Orbit Grey with mixed tyres, gloss-lathed, front 8J x 20 with 245/45 R20 tyres, rear 9.5J x 20 with 275/40 R20 tyres.



□ 21" M light alloy wheels Doublespoke style 718 M Bicolour Jet Black with mixed tyres and run-flat tyres, gloss-lathed, wheel size front 8.5J x 21 with 245/40 R21 tyres, wheel size rear $9.5J \times 21$ with 275/35 R21 tyres.4



 \square 21" BMW Individual light alloy wheels V-spoke style 726 I Bicolour, Orbit Grey with mixed tyres and run-flat tyres, gloss-lathed, wheel size front 8.5J x 21 with 245/40 R21 tyres, wheel size rear 9.5J x 21 with 275/35 R21 tyres.

- Standard equipment □ Optional equipment
- ¹ Not available for M Sport package, M40i and M40d. ² Only available for the M Sport package. ³ Only available for M Sport package, M40i and M40d. ⁴ Only available for M40i and M40d.

The availability of some equipment, functions, and digital services depends on engine variants or additional optional equipment. The offer structure as well as market and production availability may vary. For detailed information on availability, terms and costs, please contact your local BMW partner.



EXTERIOR COLOUR WORLD. BMW M AUTOMOBILES.



■ Non-metallic 300 Alpine White



☐ Solid paint C4H M Sao Paulo



☐ Metallic C4P M Brooklyn Grey



☐ Metallic WA90 Sophisto Grey Brilliant Effect



□ Metallic 475 Black Sapphire



☐ Metallic 416 M Carbon Black



☐ Metallic C1K M Marina Bay Blue ☐ Metallic C3G M Toronto Red



BMW INDIVIDUAL



🗆 BMW Individual special paintwork 🗆 BMW Individual special paintwork 🗎 BMW Individual special paintwork 🗎 BMW Individual special paintwork Frozen Brilliant White metallic1



Frozen Deep Grey metallic



Frozen Black metallic



Frozen Marina Bay Blue metallic

WHEELS AND TYRES. BMW M AUTOMOBILES.



■ 20" M light alloy wheels Doublespoke style 764 M Bicolour Orbit Grey with mixed tyres, gloss-lathed, front wheel size 9J x 20 with 255/45 ZR20 tyres, rear wheel size 10J x 20 with 265/45 ZR20 tyres.2



■ 21" M light alloy wheels Doublespoke style 892 M Bicolour Jet Black with mixed tyres, forged, front wheel size 9.5J x 21 with 255/40 ZR21 tyres, rear wheel size $10J \times 21$ with 265/40 ZR21 tyres.3



□ 21" M light alloy wheels V-spoke style 765 M Bicolour Jet Black with mixed tyres, gloss-lathed, front wheel size 9.5J x 21, 255/40 ZR21 tyres, rear wheel size $10J \times 21$, 265/40 ZR21 tyres.

■ Standard equipment □ Optional equipment


[Colour samples] These colour samples are intended as an initial guide to the colours and materials available for your BMW. However, experience has shown that printed versions of paint, upholstery and interior trim colours cannot in all cases faithfully reproduce the appearance of the original colour. Please discuss your preferred colour choices with your BMW partner or in your dealership. There you can also see original samples and be assisted with special requests.

- Planned availability: 01/2022.
- Not available for Competition models.
 Only available for Competition models.
- The availability of some equipment, functions, and digital services depends on engine variants or additional optional equipment. The offer structure as well as market and production availability may vary. For detailed information on availability, terms and costs, please contact your local BMW partner.


INTERIOR COLOURS. BMW M AUTOMOBILES.

UPHOLSTERY COLOURS







■ Leather 'Vernasca' MAOI Oyster Dekorsteppung ■ Leather 'Vernasca' MAH7 Black decor stitching □ Leather/Alcantara combination HDJA Black,



with contrast stitching Midrand Beige¹



□ Leather 'Merino' LKDA with extended contents □ Leather 'Merino' LKSW with extended contents □ Leather 'Merino' LKHV with extended contents Sakhir Orange



Black²



Adelaide Grey

BMW INDIVIDUAL



□ BMW Individual extended leather trim 'Merino' VATQ Tartufo

INTERIOR TRIM FINISHERS



■ M interior trim finishers Aluminium Rhombicle ☐ M interior trim finishers 'Carbon Fibre' dark with highlight trim finisher Pearl Chrome




with highlight trim finisher Pearl Chrome



☐ Fine-wood trim Ash Trunk open-pored with highlight trim finisher Pearl Chrome


BMW INDIVIDUAL



□ BMW Individual interior trim finishers piano finish Black

- Standard equipment □ Optional equipment
- ¹ Only available for Competition models. ² Standard for Competition models.
- The availability of some equipment, functions, and digital services depends on engine variants or additional optional equipment. The offer structure as well as market and production availability may vary. For detailed information on availability, terms and costs, please contact your local BMW partner.

Please note that even normal long- or short-term use can lead to unrecoverable upholstery damage. This can be caused in particular by non-colourfast clothing Please note that the interior colour depends on the selected upholstery colour.



ORIGINAL BMW ACCESSORIES.

Intensive driving experiences, even further enhanced:
Original BMW accessories are the best match for an original BMW. Whether wheels and tyres, transport and luggage compartment solutions, interior accessories, communication, information and technology, charging accessories or M performance parts, with original BMW accessories you'll find exactly the individual solution that will allow you to discover driving pleasure as if for the first time.



WHEELS AND TYRES.

With original BMW complete wheels, you'll reach your destination safely, and emphasise the sporty appearance of your BMW from the very first glance. But what you don't immediately realise is that they are precisely tailored to your BMW, are subject to very stringent tests with intensive material and function checks, and have been developed in close collaboration with leading tyre manufacturers – individually tuned to the driving dynamics and design language of each individual BMW model.

TRANSPORT AND LUGGAGE COMPARTMENT SOLUTIONS.

Original BMW Accessories offer you a wide range of transport and luggage compartment solutions. In line with your personal preferences and interests, you can use them to create additional space whenever and wherever you need it. Whether carrier systems or accessories for the luggage compartment, you can always rely on original BMW accessories to be precisely tailored to your BMW, and easy to use.



INTERIOR ACCESSORIES.

A perfect fit: all original BMW accessory products for the interior help to design the interior of your BMW to fully meet your personal preferences. In addition to the excellent functionality of original BMW accessories, you are also always choosing attractive BMW design alongside extraordinary craftsmanship and material quality – combined with an ambience that will excite you every time you drive.



COMMUNICATION, INFORMATION AND TECHNOLOGY.

Cutting-edge functions and features for maximum freedom and flexibility: Original BMW accessories for communication, information and technology are always at your side. Whether you value optimum availability by phone or the best sound, the innovative original BMW accessories will have the right solution for you. You'll always enjoy a good connection and custom entertainment, wherever your journey takes you.

CHARGING ACCESSORIES.

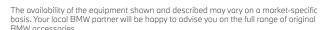
Regardless of where and how you want to charge your new BMW, original BMW charging accessories offer you tailor-made products and services. You can charge your BMW at any domestic socket using the BMW Flexible Fast Charger or, for even more convenience, at a BMW Wallbox from original BMW accessories; what's more, there's also a widespread network of public charging points available for when you're on the road. Innovative Connected Charging services show charging stations in your BMW's information display, for example, or enable you to easily start pre-conditioning your vehicle just using your smartphone.



CE 1180

M PERFORMANCE PARTS.

With M performance parts, you can experience BMW's motorsport DNA with fascinating intensity, even off the racetrack. A wide range of technical and visual components makes outstanding technology a visible and tangible experience. Exclusive materials and first-rate quality guarantee flawless dynamism. Experience inspiring maximum product performance: individual, expressive and uncompromising.



Discover the whole range of original BMW accessories and the BMW M performance parts product portfolio.



TECHNICAL VALUES.

BMW X4		xDrive20i ⁶ with mild hybrid technology	xDrive30i ⁶ with mild hybrid technology	M40i⁶ with mild hybrid technology	xDrive20d ⁶ with mild hybrid technology	xDrive30d ⁶ with mild hybrid technology	M40d ⁶ with mild hybrid technology
Weight and volume							
Unladen weight EC ¹	kg	1875	1890	1995	1915	2010	2095
Maximum permissible weight	kg	2420	2450	2500	2450	2530	2560
Luggage capacity		525–1430	525–1430	525–1430	525–1430	525–1430	525–1430
Tank capacity, approx.	1	65	65	65	68	68	68
Output and torque ²							
Cylinders/displacement	Number/cm ³	4/1998	4/1998	6/2998	4/1995	4/2993	6/2993
Maximum output	kW (hp)/rpm	135 (184)/ 5000–6500	180 (245)/ 5000–6500	265 (360)/ 5200–6500	140–120 (190–163)/4000	210 (286)/ 3250–4400	250 (340)/4400
With mild hybrid technology	kW (hp)	+8 (11)	+8 (11)	+8 (11)	+8 (11)	+8 (11)	+8 (11)
Maximum torque	Nm/rpm	300/1350-4000	350/1560-4800	500/1900-5000	400/1750-2500	650/1500-2500	700/1750–2250
Power transmission			-				
Type of drive	-	All-wheel	All-wheel	All-wheel	All-wheel	All-wheel	All-wheel
Standard transmission	-	8-speed Steptronic	8-speed Steptronic	8-speed Steptronic Sport	8-speed Steptronic	8-speed Steptronic	8-speed Steptronic Sport
Performance							
Top speed	km/h	215	235	2505	213–205	245–235	2505
Acceleration 0–100 km/h	S	8.4	6.6	4.9	7.9-9.0	5.7-5.9	4.9
Consumption and emissions							
Exhaust emissions standard (type-certified)	-	EU6d	EU6d	EU6d	EU6d	EU6d	EU6d
WLTP ^{2,3,4}							
► Combined	I/100 km	7.5-8.4	7.5-8.5	8.7–9.5	5.7-6.5	6.1–7.0	6.5–7.3
► Combined CO ₂ emissions	g/km	169–190	171–193	198–216	149–170	161–183	171–191
Wheels/tyres							
Standard wheels	-	225/60 R18 104 W XL	225/60 R18 104 W XL	Front: 245/45 R20 103 W XL Rear: 275/40 R20 106 W XL	225/60 R18 104 W XL	225/60 R18 104 W XL	Front: 245/45 R20 103 W XL Rear: 275/40 R20 106 W XL

The figures for performance, fuel consumption and CO₂ emissions refer to vehicles with standard transmission.

The EC unladen weight refers to a vehicle with standard equipment and does not include any optional extras. The unladen weight includes a 90% full tank and a driver weight of 75 kg. Optional equipment may affect the weight of the vehicle, the payload and the top speed if the selected equipment has an impact on the vehicle's aerodynamics.

Performance data of petrol engines apply to vehicles using RON 98 fuel. Fuel consumption data apply to vehicles using reference fuels in accordance with EU Regulation 715/2007. Unleaded RON 91 and higher with a maximum ethanol content of 10% (E10) may also be used. BMW recommends RON 95 super unleaded petrol.

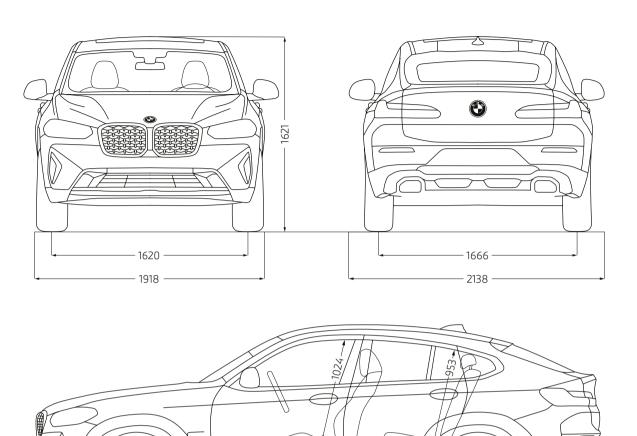
3 Official data for fuel consumption and CO₂ emissions were determined according to the prescribed measuring procedure and in accordance with European Regulation (EU) 715/2007 in the applicable version. In the event of ranges, data determined as per WLTP takes into account any optional equipment (available on the German market in this case). For vehicles that have been newly type approved since 1 January 2021, only the official data according to WLTP exist. For more information about WLTP and NEDC measuring procedures see www.bmw.com/wlp

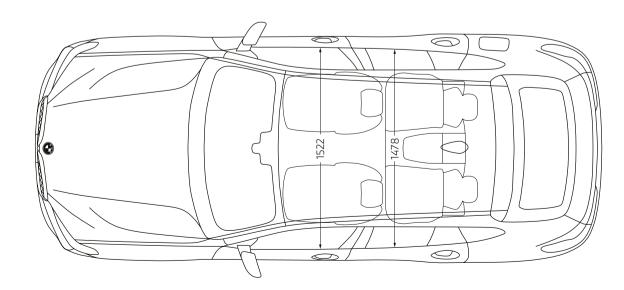
From 1 September 2017, certain new vehicles have been being tested according to the World Harmanical Links Vehicles Test Personder 1 WTTP 1 (4) 1 and 1

From 1 September 2017, certain new vehicles have been being tested according to the World Harmonised Light Vehicle Test Procedure (WLTP) before type approval is granted – the WLTP is a new procedure that provides a more realistic way of measuring fuel consumption and CO₂ emissions. As of 1 September 2018, the WLTP replaced the New European Driving Cycle (NEDC), the previous test procedure. Due to the more realistic testing conditions, the fuel consumption and CO₂ emissions are, in many cases, higher than when measured according to the NEDC.

5 Electronically limited. ⁶ This engine version is not available in all countries. For further information, please contact your local BMW Partner.

TECHNICAL VALUES.





2864

1030

The dimensions in the technical drawing are in millimetres and may vary depending on the model and equipment.

TECHNICAL VALUES. BMW M AUTOMOBILES.

BMW X4 M		X4 M	X4 M Competition
Weight and volume			
Unladen weight EC ¹	kg	2085	2085
Moximum permissible weight	kg	2500	2500
Luggage capacity		525–1430	525–1430
Tank capacity, approx.		65	65
Output and torque ²			
Cylinders/displacement	Number/cm³	6/2993	6/2993
Maximum output	kW (hp)/rpm	353 (480)/6250	375 (510)/6250
Maximum torque	Nm/rpm	620/2750-5450	650/2750–5500
Power transmission			
Type of drive	-	M xDrive	M xDrive
Standard transmission	-	M Steptronic	M Steptronic
Performance			
Top speed	km/h	250⁵	250⁵
Top speed with optional M Driver's Package ⁶	km/h	285	285
Acceleration 0–100 km/h		4.0	3.8
Consumption and emissions			
Exhaust emissions standard (type-certified)	-	EU6d	EU6d
WLTP ^{2,3,4}			
➤ Combined	l/100 km	10.5–10.9	10.5–10.9
➤ Combined CO ₂ emissions	g/km	239–248	239–248
Wheels/tyres			
Standard wheels	-	Front: 255/45 Z R20 Rear: 265/45 Z R20	Front: 255/40 Z R21 Rear: 265/40 Z R21

The figures for performance, fuel consumption and CO₂ emissions refer to vehicles with standard transmission.

The EC unladen weight refers to a vehicle with standard equipment and does not include any optional extras. The unladen weight includes a 90% full tank and a driver weight of 75 kg. Optional equipment may affect the weight of the vehicle, the payload and the top speed if the selected equipment has an impact on the vehicle's aerodynamics.

Performance data of petrol engines apply to vehicles using RON 98 fuel. Fuel consumption data apply to vehicles using reference fuels in accordance with EU Regulation 715/2007. Unleaded RON 91 and higher with a maximum ethonol content of 10% (E10) may also be used. BMW recommends RON 95 super unleaded petrol.

Official data for fuel consumption and CO₂ emissions were determined according to the prescribed measuring procedure and in accordance with European Regulation (EU) 715/2007 in the applicable version. In the event of ranges, data determined as per WLTP takes into account any optional equipment (available on the German market in this case). For vehicles that have been newly type approved since 1 January 2021, only the official data according to WLTP exist. For more information about WLTP and NEDC measuring procedures see www.bmw.com/Mtp

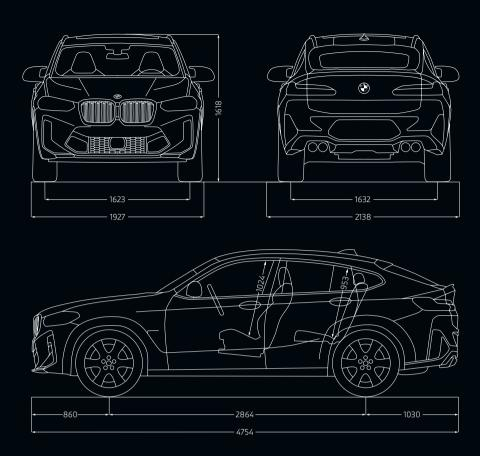
From 1 September 2017, certain new vehicles have been being tested according to the World Harmonised Light Vehicle Test Procedure (WLTP) before type approval is granted – the WLTP is a new procedure that provides a more realistic way of measuring fuel consumption and CO₂ emissions. As of 1 September 2018, the WLTP replaced the New European Driving Cycle (NEDC), the previous test procedure. Due to the more realistic testing conditions, the fuel consumption and CO₂ emissions are, in many cases, higher than when measured according to the NEDC.

Electronically limited.

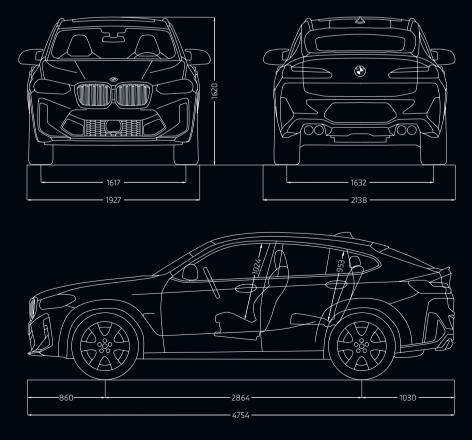
Electronically limited.
 The raised top speed is only available after the first service following the 2,000 km run-in period.

TECHNICAL VALUES. BMW M AUTOMOBILES.

BMW X4 M.



BMW X4 M COMPETITION.



The dimensions in the technical drawing are in millimetres and may vary depending on the model and equipment.



BMW SERVICE.



Always there for you: Your BMW Service Partner is there for helpful, expert support for everything to do with your BMW. Our aim is to make every journey in your BMW as pleasant as possible. A major worldwide network of workshops offers premium service from BMW specialists, innovative diagnostic technologies, and rapid availability of precisely fitting original BMW parts as well as original BMW engine oil. There are many great reasons to choose services from BMW, but there's one that really stands out: that driving pleasure that sets your BMW apart from the crowd will be yours to enjoy for many years to come with BMW Service.

WHEREVER, WHENEVER: OUR COMPREHENSIVE SERVICE.

Many BMW services can be easily booked and tracked online – so you can use your time for the really important things in life. Stay independent and flexible with online appointments and remote services. Take advantage of our innovative digital products and services such as online video advice, and get all the relevant information on your smartphone. And if you don't want to stop but have no choice, our BMW Breakdown and Accident Assistance service will help.



NOTES.

Or doodles.

Of course, each vehicle is designed for economical recycling after its long-running life. You can find more information regarding your end-of-life vehicle on our website **www.bmw.de/recycling**

411 004 390 51 1 2021 CB. Printed in Germany 2021.